Submersible Grinder Pump Type ABS Piranha 08 - 110



Submersible pumps for problem-free pumping of sewage containing faecal matter in pipe lines from 11/4" (DN 32).

Applications

Piranha submersible pumps have been designed for effective and economic dewatering using discharge lines of small diameter, in private, municipal and industrial areas.

- Sewage removal from living units and houses in remote settlements where the laying of a conventional sewer would be too expensive, where large ground undulations are present or where it is only possible to lay pipe lines of small diameter.
- Sewage removal from motorway resting sites, communal buildings and for renovation of buildings or areas of a city.
- For use in slaughter houses, food processing plants, paper factories, agriculture and similar areas.
- Piranha 08 and 09 are specially designed for private and domestic applications.
- Maximum allowable temperature of the medium is 40 °C, or short term to 60 °C (max. 5 minutes).

Construction

The water pressure-tight, encapsulated fully flood-proof motor and the pump section form a compact, robust, unit construction.

Bearings

The stainless steel motor shaft is supported in lubricated-for-life ball bearings.

Shaft sealing

Piranha 08 - S26: Between motor and hydraulic section by means of a high quality sealing unit using a silicon carbide mechanical seal. Seal at motor side is by oil lubricated lip seal.

Piranha PE30/2C - 110/2E: Double mechanical seals, SiC-SiC at the hydraulic side, SiC-C at the motor.

All seals are independent of direction of rotation and resistant to temperature shock.

Discharge

Piranha 08 and 09: DN 32 flange with G 1¼" internal thread. **Piranha S10 - S26 and PE30/2C:** DN 32 flange (G 1¼" threaded adaptor available as accessory).

Piranha PE55/2E - PE110/2E: DN 50 with DIN-flange.

Shredding system

Spiral bottom plate and stationary cutter ring combined with a shredding rotor located before the impeller, for optimum blockage-free running.

Temperature monitoring

Thermal sensors in the stator to switch off the pump in the case of overheating and switch on automatically after cooling down (optional for non-Ex Piranha-S model). Temperature and leakage relays are required (see accessories table).

Seal monitoring

DI system consisting of a sensor in the motor and oil chambers which signals an inspection alert if there is leakage at the shaft seals (not in oil chamber on Ex Piranha-S). Not available for Piranha 08 and 09; optional for non-Ex Piranha-S. Temperature and leakage relays are required (see accessories table).



Features

- Unique Piranha shredding system capable of shredding items such as cloths and plastic bags.
- For the pumping of wastewater containing sewage, offal, organic and industrial effluent.
- Piranha 08 and 09 fitted with MF modular motor; Piranha-S with AS. Piranha PE with XFP Premium Efficiency IE3.
- Piranha 08 and 09 available as KS version with float switch.
- Small discharge lines from 11/4" (DN 32).
- Installations are possible where large ground undulations are present.
- Standard and Ex-versions (see motor data below).
- Piranha 08 and 09 have capacitor in upper lid and do not require a control box.
- Low installation costs due to small diameter discharge pipework.

Motor

Three-phase 400 V or single-phase 220-240 V, 50 Hz, 2-pole (2900 r/min) or 4-pole (1450 r/min).

Cooled by amply dimensioned cooling areas.

Piranha 08 & 09: insulation class F, protection type IP 68, non-Ex only.

Piranha S10 - S26: insulation class F, protection type IP 68, Ex and non-Ex.

Piranha PE30/2C - PE110/2E: Premium Efficiency IE3 with NEMA Class A temperature rise, insulation class H, protection type IP 68, Ex only.

Explosive-proof versions are in accordance with international standard ATEX II 2G Ex db IIB T4 Gb.

Technical data

Piranha W = 1-phase	Disc Flange	charge Internal		power** W)	Rated current	Rated voltage	Speed	Cable size***	Weight****
D = 3-phase	DN	thread *	P_1	P ₂	(A)	(V)	(r/min)		(kg)
08W	32	G 1¼"	1.41	1.00	6.41	220-240 1~	2900	3G1.0	18
08D	32	G 11/4"	1.34	1.00	2.71	400 3~	2900	4G1.0	18
09W	32	G 11/4"	2.56	1.84	11.60	220-240 1~	2900	3G1.0	23
09D	32	G 11/4"	2.56	2.00	4.64	400 3~	2900	4G1.0	23
S10/4W ⁽¹	32	G 11/4"	1.69	1.00	7.49	220-240 1~	1450	4G1.5	32
S12/2W ⁽¹	32	G 11/4"	1.77	1.20	8.22	220-240 1~	2900	4G1.5	32
S12/2D	32	G 11/4"	1.69	1.20	3.29	400 3~	2900	4G1.5	32
S13/4D	32	G 11/4"	1.93	1.30	3.60	400 3~	1450	4G1.5	32
S17/2W ⁽¹	32	G 11/4"	2.36	1.65	10.60	220-240 1~	2900	4G1.5	32
S17/2D	32	G 11/4"	2.31	1.70	3.97	400 3~	2900	4G1.5	32
S21/2D	32	G 11/4"	2.79	2.10	4.75	400 3~	2900	4G1.5	37
S26/2D	32	G 11/4"	3.43	2.60	5.64	400 3~	2900	4G1.5	40
PE30/2D-C	32	G 11/4"	3.42	3.00	5.58	400 3~	2900	7G1.5	90
PE55/2D-E	50 DIN	-	6.08	5.50	10.30	400 3~	2900	10G1.5	130
PE70/2D-E	50 DIN	-	7.74	7.00	13.50	400 3~	2900	10G1.5	130
PE90/2D-E	50 DIN	-	9.84	9.00	17.00	400 3~	2900	10G1.5	160
PE110/2D-E	50 DIN	-	12.10	11.00	20.10	400 3~	2900	10G1.5	160

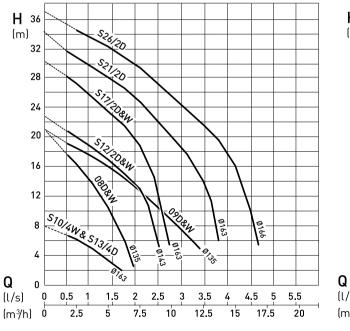
^{*} Piranha 08 and 09 flange has internal thread. Piranha S10/4 - S26/4 and Piranha PE30/2D-C has threaded flange adaptor as optional accessory.

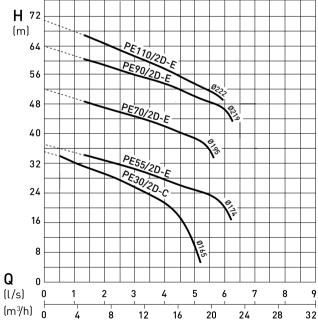
Start: 125-160µF.

Run: $40\mu F$ (2x20 $\mu F)$ for S10/4W, $30\mu F$ for S12/2W and S17/2W.

The recommended start time for the motors is two seconds.

Performance curves





H = Total Head; Q = Discharge Volume.

Curves to ISO 9906 (60 Hz available on request)

N.B. please use the ABSEL program to validate pump selection.

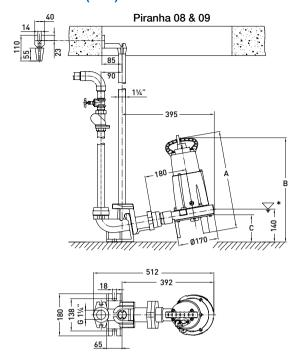
^{**} P_1 = Power at mains; P_2 = Power at motor shaft.

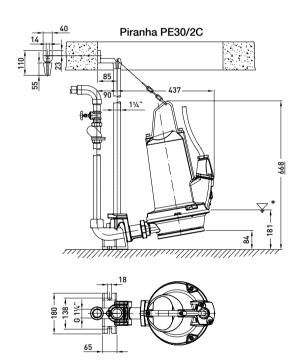
 $^{^{\}star\star\star}$ Piranha S10/4 Ex and Piranha S10 /4- S26/2 with Di and klixon: 7G1.5

^{****} Weight with 10 m cable

⁽¹ Start and Run capacitor to the following specification required in control panel:

Dimensions (mm)





Piranha 08 - PE110/2E: Minimum sump opening Ø 625 mm.

Pedestal base secured using M10 masonry anchor bolts, drill hole size 14 mm.

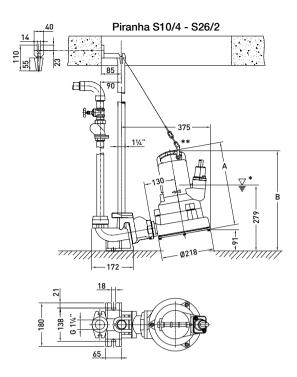
* Lowest switch-off point for automatic operation.

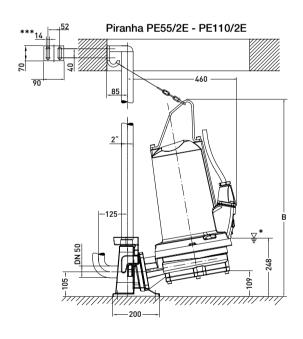
Piranha S10/4 - S26/2: ** To allow the pump to be lowered and fixed correctly to the pedestal, the shackle must be fixed to the handle at the point furthest from the guide rail.

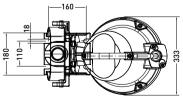
Piranha PE55/2E - PE110/2E: Discharge line connection with threaded flange DN 50/2" PN16.

Discharge elbow supplied by customer.

*** Hexagon head wood screw 10 x 70 DIN 571 and dowel size 12.







Piranha	A	В	С	
08	420	445	117	
09	445	470	108	
S10/4 - S17/2	347	414	-	
S21/2 & S26/2	360	427	-	
PE55/2E - PE90/2E	-	774	-	
PE110/2E	-	844	-	

Materials

Description	Material		
Upper lid *	Stainless steel 1.4301 (AISI 304)		
Motor housing	Cast iron EN-GJL-250		
Rotor shaft	Stainless steel 1.4021 (AISI 420)		
Volute	Cast iron EN-GJL-250		
Impeller **	Cast iron EN-GJL-250		
Fasteners	Stainless steel 1.4401 (AISI 316)		

^{*} Piranha 08 and 09. ** Polyamide for Piranha 08

Accessories

	Description	Size	Part no.	Piranha
Fixed installation with pedestal	Pedestal (cast iron EN-GJL-250) 90° cast bend 90° cast bend with built-in non-return valve	G 1¼" G 1¼" G 1¼" G 1¼" G 1¼"	62325007 62320674 62320676 62320536 62320538	08 & 09 \$10/4 - \$26/2 PE30/2C \$10/4 - \$26/2 PE30/2C
	without bend	DN 50/G2"	62320660	PE55/2E - 110/2E
	Threaded Adaptor hexagon double nipple	G 1¼"	13770011	08 & 09
	Guide Rail (galvanized steel)	1¼" x 1 m 1¼" x 2 m 1¼" x 3 m 1¼" x 4 m 1¼" x 5 m	31380007 31380008 31380009 31380010 31380011	08 - S26/2, PE30/2C
	Chain Kit (galvanized steel) including shackle	3 m 4 m 6 m 7 m	61265065 61265093 61265069 61265096	08 - PE110/2E
	Chain Kit (stainless steel) including shackle	3 m 4 m 6 m 7 m	61265081 61265099 61265085 61265102	08 - PE110/2E
Transportable applications	Threaded Flange Kit (EN-GJL-250) including discharge piece, gasket and bolts	G 1¼"	61180512	S10/4 - PE30/2C
	Ground Support Stand (St. 37) with fixing bolts		61900013 61900007	S10/4 - S26/2 PE30/2C - 110/2E
	Fixed Coupling (brass) GEKA with external thread	G 1¼"	15020003	S10/4 - PE30/2C
	Hose Coupling with nozzle, outer dia. 34 mm	G 1¼"	15020018	S10/4 - PE30/2C
Horizontal (tank connection)	Pump with built-in flange on suction side	DN 150/PN 16 to DIN 2633	On request	S10/4 - S26/2
	Head Support (EN-GJL-250) with vibration damping		62665103	S10/4 - S26/2
General	Non-return Valve (EN-GJL-250) ball valve with internal thread	G11/4" G11/2" G2"	61400525 61400526 61400527	08 - PE110/2E
	Shut-off Valve (brass) with internal thread	G1½" G1½" G2"	14040005 14040006 14040007	08 - PE110/2E
	Leakage Relay Type ABS CA 461	110 - 230 VAC	16907010	08 - PE110/2E
		18 - 36 VDC, SELV	16907011	08 - PE110/2E
	Temperature and Leakage Relay Type ABS CA 462	110 - 230 VAC 18 - 36 VDC, SELV	16907006 16907007	08 - PE110/2E 08 - PE110/2E