DT25EXD 1" (25NB)

Pump Specifications

Model No. DT25EXD

Port Size: 1" (25NB) BSPP Female

Max. Flow: 23 L/min
Max. Suction Lift: 6m
Max. Discharge Head: 6m
Max. Solid Size: 15mm
Weight: 46 KG

Motor Specifications

Brand: Weg W22 Three Phase

kW: .37

RPM: 1380

Voltage: 415

FLC: .96 amps

IP Rating: 66

EX Rating: EX d IIC T4 Ta -55 to +80°C Gb

Certification: IECEx BAS 13.0008X



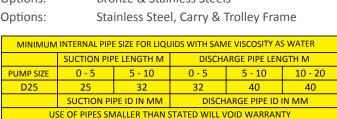
Diaphragm: Nitrile Options: EPDM & Viton

Valves:NitrileOptions:EPDM, Viton & PolyurethaneCastings:SG Iron E-CoatedOptions:Bronze & Stainless Steels

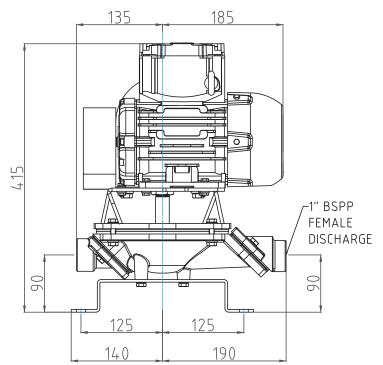
Base Plate: Mild Steel E-Coated Options: Stainless Steel, Carry & Trolley Frame

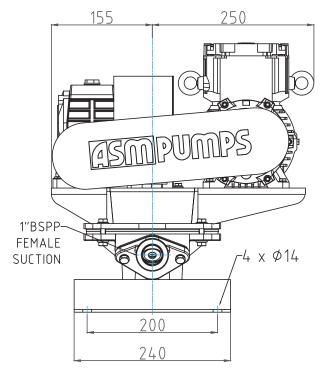
Recommended Accessories

Discharge Pulsation Dampener Part No. PD1D
Suction Pulsation Dampener Part No. PD1S
Fluid End Service Kit Part No. D25K1



Please refer to D Series Installation & Maintenance manual before installing or servicing the diaphragm pump







ASM PUMPS

14 Nicole Way, Dandenong South, Victoria, 3175 Ph: 03 9793 7577 Email: sales@asmpumps.com.au www.asmpumps.com.au

